

Antenna JRMC – 680 – 80 is designed for microwave links at the frequency band 80 GHz. Precise performance with deep reflector dish complies with standard ETSI class 3 and FCC Cat. A.

Electrical parameters:

Frequency range	71 – 86 GHz	
Gain – Low frequency	50.7 ± 1.4 dBi	
Gain – High frequency	51.6 ± 1.4 dBi	
Front to back ratio	≥ 67 dB	
Beamwidth _{-3 dB}	0.4°	
XPD	≥ 33 dB	
Return loss	≥ 15 dB	
Polarization	Linear, vertical/horizontal	
Electrical Compliance	US FCC Cat. A Class 3 ETSI EN 302 217-4 V2.1.1	

Mechanical parameters:

Parabola	ø 68 cm, Aluminium alloy	
Radome	UV steady plastic ABS	
Input/output	Circle waveguide Ø 3.2 mm	
Installation on mast	ø 40 - 120 mm	
Operating wind load	180 km/h (112 mph)	
Survival wind load	240 km/h (149 mph)	
Weight of antenna	5.2 kg (11.5 lbs.)	
of holder	3.3 kg (7.3 lbs.)	
Shipping dimension	800 x 800 x 350 mm/ 12.6 kg (28.8 lbs.)	



Usage:

- deep parabola for better parameters
- easy to assembly: first the holder and then the antenna only by 2 screws
- superior stability when tightening after alignment
- extreme wind stability

The antenna is supplied with a holder that allows easy mounting on a mast. The holder can be installed separately on the mast. Subsequently, you can simply hang up the antenna with microwave unit into it.

The holder JDMW-910 was designed especially for 80 GHz antennas:

- extra fine adjustment in both directions
- superior stability when tightening after alignment

Ready for right and left side mounting.

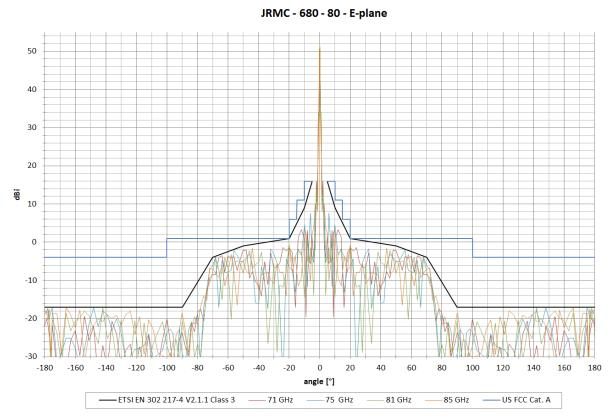
In the areas with the expected occurrence of the strong winds mounting on the mast with minimal ϕ 50 mm is recommended.

Please consider the mast stability with respect to the antenna's extremely narrow beamwidth! The mast stability is important for maximum radio link performance.

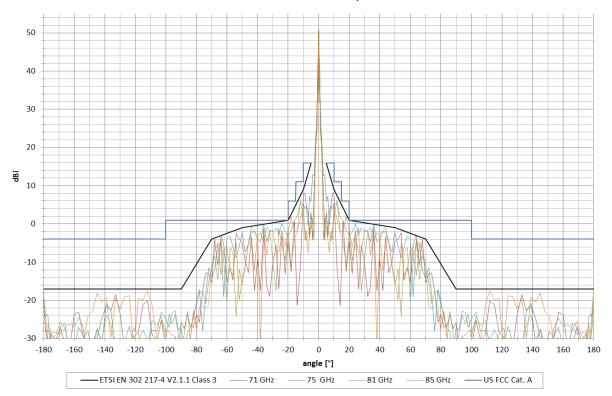


Parabolic antenna JRMC - 680 - 80

Measurement of radiation pattern:



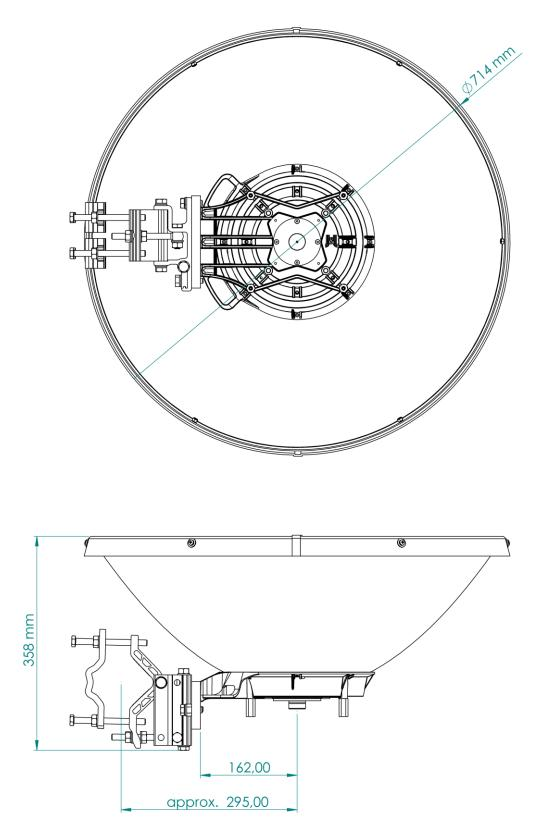
JRMC - 680 - 80 - H-plane





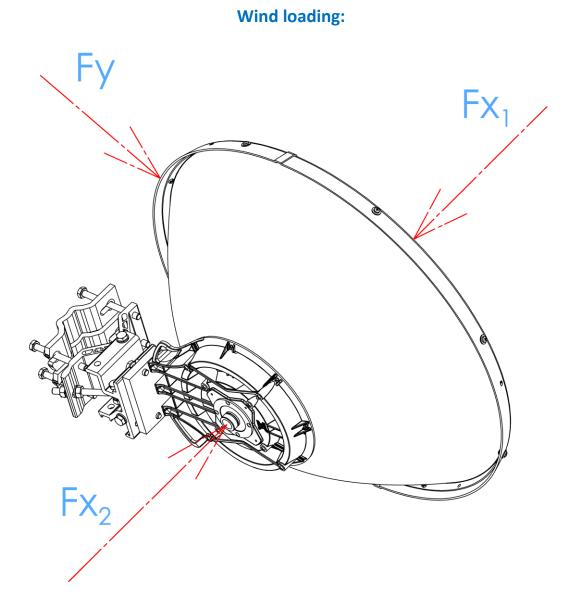
Parabolic antenna JRMC - 680 - 80

Outline:





Parabolic antenna JRMC - 680 - 80



Wind Loading at 200 km/h [125 mph]

Direction	Force [N]	Force [lbf]
Fx1	707	158,9
Fx ₂	792	178
Fy	71	15,9